

# MONTHLY MEMBERSHIP PROGRESS REPORT

## District 23 A

Results as of: 03/31/2019

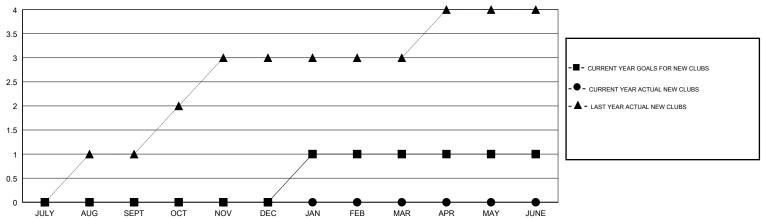
### MAHESH CHITNIS

## LOCATION CONNECTICUT

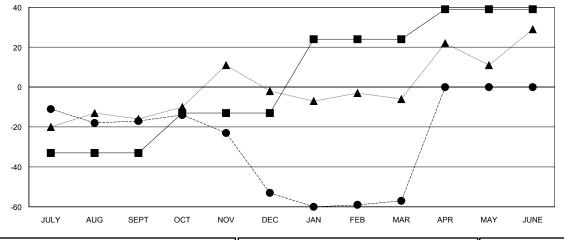
**GMT CA** 

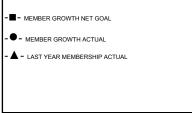
Clubs				Members			
RESULTS FOR 2018-2019				RESULTS FOR 2018-2019			
QUARTER	NEW CLUB GOAL	NEW CLUBS	DROPPED CLUBS	QUARTER	MEMBER GROWTH NET GOAL	MEMBER GROWTH ACTUAL	DROPPED MEMBERS ACTUAL (including transfers)
JULY/AUG/SEPT	0	0	0	JULY/AUG/SEPT	-33	14	31
OCT/NOV/DEC	0	0	0	OCT/NOV/DEC	20	23	59
JAN/FEB/MAR	1	0	0	JAN/FEB/MAR	37	31	28
APR/MAY/JUNE	0	0	0	APR/MAY/JUNE	15	0	0

#### GOALS AND ACTUAL NEW CLUBS CUMULATIVE









DROPPED CLUBS: 0	
DROPPED MEMBERS	
DECEASED	16
CLUB CANCELLED	0
OTHER	102
TOTAL	118

25 CLUBS OF 51 ADDED 1 OR MORE	
NEW MEMBERS	
	1

FEMALE	460 (32.62%)
Women Percentage F	riscal Year Goal: 38%
TOTAL FAMILY UNIT MI	EMBERS

MALE

**GENDER DISTRIBUTION** 

950 (67.38%)

CLICK HERE FOR CUMULATIVE

MEMBERSHIP DATA

171